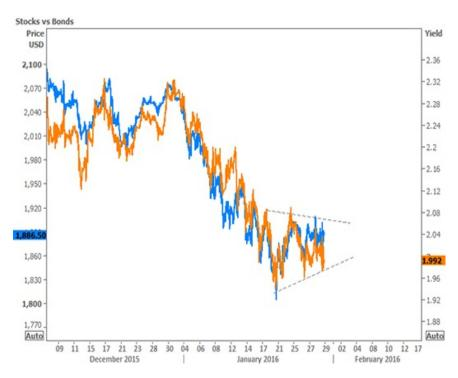


Jeff Statz Sr. Loan Officer, Statz Team NMLS #36442 6226 Jeffers Drive Madison, WI 53719

2016's Wild Ride Already Over or Just Getting Started?

One of the most comforting things about trying to predict the future in financial markets is that there are **always** so many other people trying to predict the future at any given time. That means the entirety of investor expectation is always baked in to current levels. In other words, if there was a way for investors to know that stocks and rates would continue lower from here, people would already be trading accordingly.

While we can't know if the trend toward lower rates and stock prices is over, we can plainly see that investors are **considering that possibility**. Instead of the clear, directional move that prevailed for most of the month, this past week saw rates and stocks consolidate in a decidedly more 'sideways' path. The following chart shows this consolidation in S&P futures (used to represent the stock market) and 10yr Treasury yields (which tend to be highly correlated with mortgage rate movement).



The longer financial markets trade in these sorts of sideways patterns, the greater the potential of the subsequent move. More simply put, when rates and stocks break out of this pattern, the next move **could be just as sharp** as January's. With rates fairly close to 8-month lows, and the next move

© 2024 MBS Live, LLC. - This newsletter is a service of MarketNewsletters.com.

The interest rates provided in this newsletter are national averages from independent data sources. Rate/APR terms may differ from those listed above based on the creditworthiness of the borrower. All information provided "as is" for informational purposes only, not intended for trading purposes or financial advice.

Read or subscribe to my newsletter online at: <u>http://mortgageratesupdate.com/statz</u>

Office: 608-572-7811 Mobile: 608-301-5112 Fax: 888-466-4068 jeff@statz.us View My Website

National Average Mortgage Rates 30 Year Fixed Rate Mortgage National Average: 7.85 7.50 7.14 6.79 MarketNewsletters.com Oct 23 Dec 23 Jul 23 Mar 24 Rate Change Points Mortgage News Daily

30 Yr. Fixed	7.02%	+0.03	0.00
15 Yr. Fixed	6.53%	+0.03	0.00
30 Yr. FHA	6.55%	+0.03	0.00
30 Yr. Jumbo	7.31%	+0.01	0.00
5/1 ARM	7.24%	+0.04	0.00
Freddie Mac			
30 Yr. Fixed	7.02%	-0.42	0.00
15 Yr. Fixed	6.28%	-0.48	0.00
Rates as of: 5/16			

Market Data

	Price / Yield	Change
MBS UMBS 6.0	100.55	-0.25
MBS GNMA 6.0	101.31	-0.18
10 YR Treasury	4.3637	-0.0132
30 YR Treasury	4.5089	+0.0028
Pricing as of: 5/16 10:05PM EST	-	

Recent Housing Data

		Value	Change
Mortgage Apps	May 15	198.1	+0.51%
Building Permits	Mar	1.46M	-3.95%
Housing Starts	Mar	1.32M	-13.15%
New Home Sales	Mar	693K	+4.68%
Pending Home Sales	Feb	75.6	+1.75%
Existing Home Sales	Feb	3.97M	-0.75%
Builder Confidence	Mar	51	+6.25%

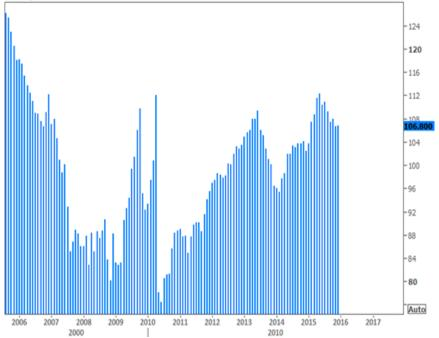
running the risk of being big, there's nothing a mortgage borrower should regret about locking a rate.

No matter the strategy or goals, it's a great time to remain vigilant about day-to-day market movements. Set your own personal lines in the sand and act accordingly if they're crossed. For instance, are you considering locking a rate but hoping for rates to move lower? **Set a limit** as to how much higher rates could go before you'd cut your losses.

Housing and Economic Data Recap

Two of the big monthly housing reports were out this week and each told a different version of the same story. **Pending Home Sales**, released by the National Association of Realtors, showed just a modest improvement in December. The NAR also made a note of the general deceleration in the pace of sales owing to affordability issues and "grossly inadequate" homebuilding.

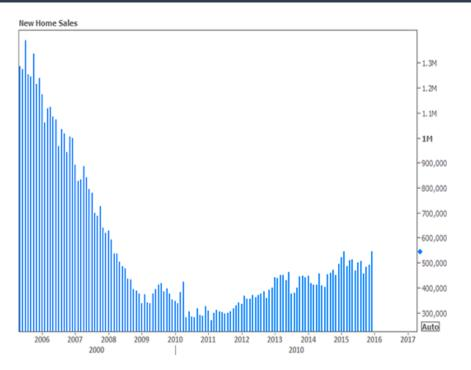




The Census Bureau released New Home Sales data earlier in the week. Unlike Pending Home Sales—which reflect contract signings on new or existing homes—New Home Sales only reflect sales of newly built homes. The Census Bureau relies much more on imputed construction data for this report, making it one of the more volatile pieces of home sales data. That disclaimer is especially necessary this month as New Home Sales had its **biggest bounce since 2007**.

© 2024 MBS Live, LLC. - This newsletter is a service of MarketNewsletters.com.

The interest rates provided in this newsletter are national averages from independent data sources. Rate/APR terms may differ from those listed above based on the creditworthiness of the borrower. All information provided "as is" for informational purposes only, not intended for trading purposes or financial advice.



Elsewhere in housing data, we had 2 reports on Home Prices. Case-Shiller logged a 5.3 percent increase for November compared to a 5.1 percent increase in October. Black Knight saw prices appreciating at a roughly similar pace of 5.5 percent, but its more granular data showed **price declines** in several states.

In non-housing-related data, **the Fed was back** with another policy announcement. They weren't expected to even consider raising rates again at this meeting, but investors were still interested to see how they might change the verbiage of their announcement given January's market volatility. Indeed the Fed downgraded several of its assessments on the economic outlook, albeit subtly. Still, it was enough to help interest rates avoid moving higher in the middle of the week.

Subscribe to my newsletter online at: http://mortgageratesupdate.com/statz

Recent Economic Data

Date	Event	Actual	Forecast	Prior	
Tuesday, J	Tuesday, Jan 26				
9:00AM	Nov CaseShiller 20 mm nsa (%)	+0.1	0.1	0.1	
9:00AM	Nov CaseShiller 20 yy (%)	+5.8	5.7	5.5	
10:00AM	Jan Consumer confidence	98.1	96.5	96.5	
Wednesda	Wednesday, Jan 27				
7:00AM	w/e MBA Purchase Index	237.8		227.3	
7:00AM	w/e Mortgage Refinance Index	1822.5		1638.1	
10:00AM	Dec New home sales-units mm (ml)	0.544	0.500	0.490	
10:00AM	Dec New home sales chg mm (%)	+10.8	2.0	4.3	
2:00PM	N/A FOMC rate decision (%)	0.25-0.50	0.375		
Thursday, Jan 28					
8:30AM	w/e Initial Jobless Claims (k)	278	280	293	
8:30AM	w/e Jobless claims 4-wk avg (k)	283		285.00	

Event Importance:



© 2024 MBS Live, LLC. - This newsletter is a service of MarketNewsletters.com.

The interest rates provided in this newsletter are national averages from independent data sources. Rate/APR terms may differ from those listed above based on the creditworthiness of the borrower. All information provided "as is" for informational purposes only, not intended for trading purposes or financial advice.

Read or subscribe to my newsletter online at: <u>http://mortgageratesupdate.com/statz</u>

Date	Event	Actual	Forecast	Prior
8:30AM	w/e Continued jobless claims (ml)	2.268	2.240	2.208
8:30AM	Dec Durable goods (%)	-5.1	-0.6	0.0
Friday, Jar	29			
9:45AM	Jan Chicago PMI	55.6	45.0	42.9
Monday, Feb 01				
8:30AM	Dec Core PCE price index mm (%)	0.0	0.1	0.1
8:30AM	Dec Personal consump real mm (%)	+0.1		0.3
10:00AM	Dec Construction spending (%)	+0.1	0.6	-0.4
10:00AM	Jan ISM Manufacturing PMI	48.2	48.1	48.0
Tuesday, Feb 02				
9:45AM	Jan ISM-New York index	718.9		716.6
Wednesda	ay, Feb 03			
8:15AM	Jan ADP National Employment (k)	205.0	195	257
10:00AM	Jan ISM N-Mfg PMI	53.5	55.1	55.8
Friday, Feb 05				
8:30AM	Jan Unemployment rate mm (%)	4.9	5.0	5.0
8:30AM	Jan Private Payrolls (k)	+158	183	275
8:30AM	Jan Non-farm payrolls (k)	+151	190	292

Lending on Tap in Every State

Buyers in all 50 states trust my team to close their loans simply and on time.

Our team works hard to make your loan process appear simple. Even when you're already pre-approved with a lender, you'll benefit from talking with us.

Where are you in your process? Where are you trying to go? I'll share with you how we'll be a part of that journey.

Jeff Statz

 $\ensuremath{\mathbb{C}}$ 2024 MBS Live, LLC. - This newsletter is a service of $\underline{MarketNewsletters.com}.$

The interest rates provided in this newsletter are national averages from independent data sources. Rate/APR terms may differ from those listed above based on the creditworthiness of the borrower. All information provided "as is" for informational purposes only, not intended for trading purposes or financial advice.

Read or subscribe to my newsletter online at: <u>http://mortgageratesupdate.com/statz</u>