

Jeff Statz
Sr. Loan Officer, Statz Team
NMLS #36442
6226 Jeffers Drive Madison, WI 53719

Office: 608-572-7811 Mobile: 608-301-5112 Fax: 888-466-4068

jeff@statz.us View My Website

### Market Reacts to Tariffs and New Fed Chair

There were two key considerations for financial markets this week: Fed Chair Jerome Powell's first congressional **testimony**, and the announcement of new **trade tariffs** by the White House. Both caused volatility for interest rates in the short term and raised questions for the future.

In last week's newsletter, we examined recent stability in rates and laid out a line in the sand that they'd need to cross in order to "defeat" 2018's relentless uptrend. The **good news** is that they crossed that line! The bad news is that it came at a price.

Earlier in the week, it was **far from a given** that rates would defeat 2018's negative trend. Fed Chair Powell began his first round of congressional testimony on Tuesday morning at 10am. About 40 minutes later, he made a comment about his personal assessment of the economy being stronger than it had been in December.

Markets latched onto Powell's words and quickly began pricing-in higher odds of an additional Fed rate hike in 2018. Although the Fed Funds Rate only applies to overnight time frames, Fed rate hike **expectations** can have a direct impact on longer-term rates like 10yr Treasury yields and mortgages.

Fortunately, Fed rate hike expectations aren't the only consideration for longer-term rates. As can be seen in the following chart, 10yr Treasury yields (a benchmark for long-term rates) managed to move **lower** even as rate hike expectations held steady in the middle of the week. Rates continued even lower when the White House made its tariff announcement.

#### National Average Mortgage Rates



|                     | Rate  | Change | Points |  |
|---------------------|-------|--------|--------|--|
| Mortgage News Daily |       |        |        |  |
| 30 Yr. Fixed        | 7.45% | -0.07  | 0.00   |  |
| 15 Yr. Fixed        | 6.86% | -0.05  | 0.00   |  |
| 30 Yr. FHA          | 6.95% | -0.05  | 0.00   |  |
| 30 Yr. Jumbo        | 7.64% | -0.04  | 0.00   |  |
| 5/1 ARM             | 7.50% | -0.05  | 0.00   |  |
| Freddie Mac         |       |        |        |  |
| 30 Yr. Fixed        | 7.17% | -0.27  | 0.00   |  |
| 15 Yr. Fixed        | 6.44% | -0.32  | 0.00   |  |
| Rates as of: 4/26   |       |        |        |  |

#### Market Data

|                | Price / Yield | Change  |
|----------------|---------------|---------|
| MBS UMBS 6.0   | 99.37         | +0.30   |
| MBS GNMA 6.0   | 100.35        | +0.27   |
| 10 YR Treasury | 4.6645        | 0.0000  |
| 30 YR Treasury | 4.7786        | +0.0047 |

Pricing as of: 4/28 9:17PM EST

### **Recent Housing Data**

|                     |        | Value | Change  |
|---------------------|--------|-------|---------|
| Mortgage Apps       | Apr 24 | 196.7 | -2.67%  |
| Building Permits    | Mar    | 1.46M | -3.95%  |
| Housing Starts      | Mar    | 1.32M | -13.15% |
| New Home Sales      | Mar    | 693K  | +4.68%  |
| Pending Home Sales  | Feb    | 75.6  | +1.75%  |
| Existing Home Sales | Feb    | 3.97M | -0.75%  |
| Builder Confidence  | Mar    | 51    | +6.25%  |

© 2024 MBS Live, LLC. - This newsletter is a service of MarketNewsletters.com.

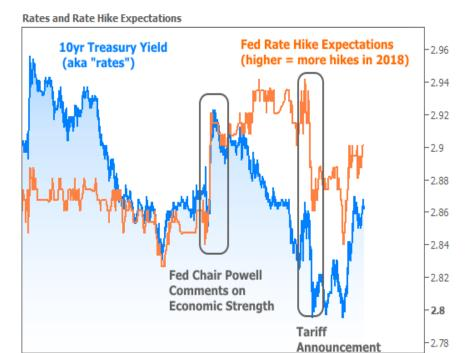
The interest rates provided in this newsletter are national averages from independent data sources. Rate/APR terms may differ from those listed above based on the creditworthiness of the borrower. All information provided "as is" for informational purposes only, not intended for trading purposes or financial advice.

22

23

25

February 2018

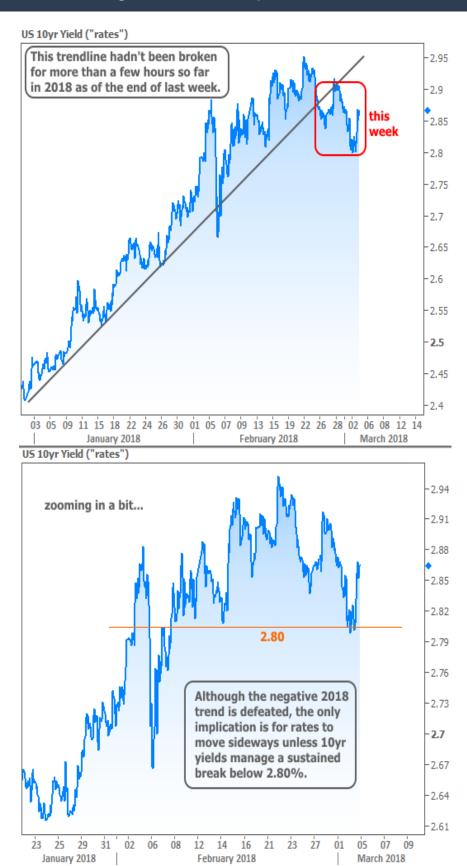


The chart tells us that rates weren't too terribly surprised by Powell. True, rate hike expectations moved slightly higher, but the scaling of the chart overstates the size of the move. In objective terms, investors only saw the Fed Funds Rate **moving 0.04% higher** in 2018. A full rate hike is 0.25%.

02

March 2018

The chart also tells us that **there's a limit** to how quickly longer-term rates are willing to fall in this environment. The tariff news caused an unexpected drop and rates weren't ready for that much of a good thing. 10yr yields bounced firmly on 3 separate occasions near 2.80% before moving right back up to previous levels. Bigger-picture headwinds for rates aren't going anywhere anytime soon, so any progress is more likely to look like cautious, sideways movement.

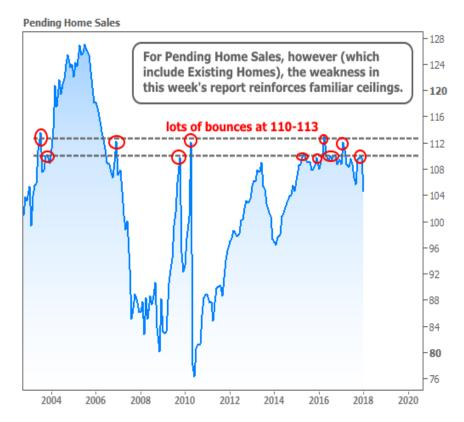


© 2024 MBS Live, LLC. - This newsletter is a service of MarketNewsletters.com.

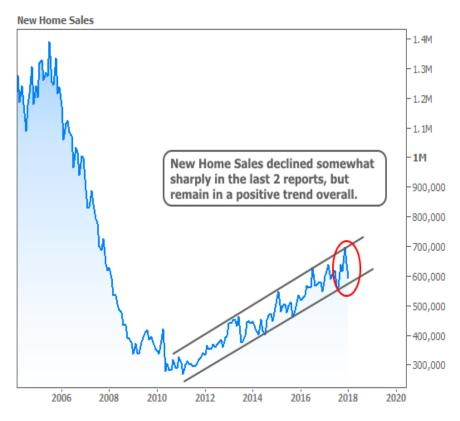
The interest rates provided in this newsletter are national averages from independent data sources. Rate/APR terms may differ from those listed above based on the creditworthiness of the borrower. All information provided "as is" for informational purposes only, not intended for trading purposes or financial advice.

Read or subscribe to my newsletter online at: <a href="http://mortgageratesupdate.com/statz">http://mortgageratesupdate.com/statz</a>

Although rates have been digging their heels in over the past few weeks, the broader move higher began to show up in **home sales** figures. Sales tend to **increase** briefly as rates first begin spiking (buyers motivated to get off a fence by the prospect of higher payments). From there, rates tend to create headwinds as long as they continue higher. In the current crop of data, this is most readily seen in the Pending Home Sales Index.



Meanwhile, new home sales are still safely inside their broader trend of improvement.



Of course rates are far from the only input for home sales. As we discussed last week, **inventory** is an ongoing problem, as is affordability. The tariff news creates more uncertainty on that front. Tariffs could increase building costs and hinder the construction of affordable homes, according to Lawrence Yun, chief economist of the National Association of Realtors.

At the same time, the news caused a drop in the stock market as investors generally view it as **negative for the broader economy**. To whatever extent that negativity plays out, it could impact homebuyer attitudes by decreasing the "wealth effect" for any prospective homebuyers who own stocks.

Subscribe to my newsletter online at: http://mortgageratesupdate.com/statz

#### Recent Economic Data

| Date       | Event                         | Actual | Forecast | Prior |
|------------|-------------------------------|--------|----------|-------|
| Monday, F  | Monday, Feb 26                |        |          |       |
| 10:00AM    | Jan New home sales chg mm (%) | -7.8   | 3.8      | -9.3  |
| Tuesday, F | Tuesday, Feb 27               |        |          |       |
| 8:30AM     | Jan Nondefense ex-air (%)     | -0.2   | 0.5      | -0.6  |
| 8:30AM     | Jan Durable goods (%)         |        | -2.5     | 2.8   |
| 9:00AM     | Nov CaseShiller 20 yy (%)     |        | 6.4      | 6.4   |
| 10:00AM    | Feb Consumer confidence       | 130.8  | 126.6    | 125.4 |
| Wednesda   | ay, Feb 28                    |        |          |       |
| 7:00AM     | w/e Mortgage Market Index     | 382.9  |          | 372.9 |
| 8:30AM     | Q4 GDP Prelim (%)             | 2.5    | 2.5      | 2.6   |
| 9:45AM     | Feb Chicago PMI               | 61.9   | 64.2     | 65.7  |

## **Event Importance:**

© 2024 MBS Live, LLC. - This newsletter is a service of MarketNewsletters.com.

The interest rates provided in this newsletter are national averages from independent data sources. Rate/APR terms may differ from those listed above based on the creditworthiness of the borrower. All information provided "as is" for informational purposes only, not intended for trading purposes or financial advice.

| Date       | Event                                   | Actual | Forecast | Prior |
|------------|---|--------|----------|-------|
| 10:00AM    | Jan Pending Home Sales (%)              | -4.7   | 0.3      | 0.5   |
| Thursday,  | Mar 01                                  |        |          |       |
| 8:30AM     | Jan PCE (y/y) (%)                       | 1.700  |          | 1.700 |
| 8:30AM     | Jan Consumer Spending (Consumption) (%) | 0.200  | 0.200    | 0.400 |
| 8:30AM     | Jan Personal Income (%)                 | 0.400  | 0.300    | 0.400 |
| 8:30AM     | Jan Core PCE (y/y) (%)                  | 1.500  | 1.500    | 1.500 |
| 10:00AM    | Feb ISM Manufacturing PMI               | 60.8   | 58.7     | 59.1  |
| 10:00AM    | Jan Construction spending (%)           | 0.0    | 0.3      | 0.7   |
| Friday, Ma | ar 02                                   |        |          |       |
| 10:00AM    | Feb U Mich Sentiment Final (ip)         | 99.7   | 99.5     | 99.9  |
| Monday, N  | Mar 05                                  |        |          |       |
| 10:00AM    | Feb ISM N-Mfg PMI                       | 59.5   | 59.0     | 59.9  |
| Tuesday, N | Mar 06                                  |        |          |       |
| 10:00AM    | Jan Factory orders mm (%)               | -1.4   | -1.3     | 1.7   |
| Wednesda   | ay, Mar 07                              |        |          |       |
| 7:00AM     | w/e Mortgage Market Index               | 384.1  |          | 382.9 |
| 8:15AM     | Feb ADP National Employment (k)         | 235.0  | 195      | 234   |
| 8:30AM     | Jan International trade mm \$ (bl)      |        |          | -53.1 |
| 8:30AM     | Q4 Labor Costs Revised (%)              | 2.5    | 2.1      | 2.0   |
| 8:30AM     | Q4 Productivity Revised (%)             | 0.0    | -0.1     | -0.1  |
| Thursday,  | Mar 08                                  |        |          |       |
| 8:30AM     | w/e Jobless Claims (k)                  |        | 220      | 222   |
| Friday, Ma | ar 09                                   |        |          |       |
| 8:30AM     | Feb Non-farm payrolls (k)               | +313   | 200      | 200   |
| 8:30AM     | Feb Unemployment rate mm (%)            | 4.1    | 4.0      | 4.1   |
| 10:00AM    | Jan Wholesale inventories mm (%)        | 0.8    | 0.7      | 0.7   |

# **Lending on Tap in Every State**

Buyers in all 50 states trust my team to close their loans simply and on time.

Our team works hard to make your loan process appear simple. Even when you're already pre-approved with a lender, you'll benefit from talking with us.

Where are you in your process? Where are you trying to go? I'll share with you how we'll be a part of that journey.

Jeff Statz



© 2024 MBS Live, LLC. - This newsletter is a service of MarketNewsletters.com.

The interest rates provided in this newsletter are national averages from independent data sources. Rate/APR terms may differ from those listed above based on the creditworthiness of the borrower. All information provided "as is" for informational purposes only, not intended for trading purposes or financial advice.